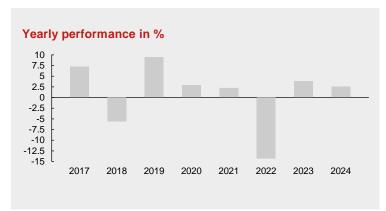


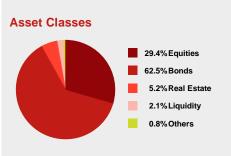
ACTIVE - SWISS BALANCED

Investment plans Switzerland, Plan No. 206 Monthly Report, 01.03.2024

Investment Goal

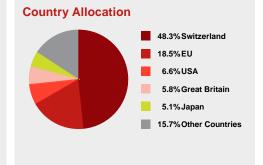
The purpose of the ACTIVE - SWISS BALANCED investment strategy is to achieve an attractive long-term yield with a moderate risk by taking advantage of the diversification effect. Regular Rebalancing ensures that the ratio between the funds contained in the portfolio remains as constant as possible. Your investment complies with the investment guidelines of the Ordinance on Occupational Retirement, Survivors' and Disability Pension Plans (BVV2).





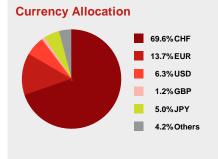
Investment Plan informations

| Plan number | 206 |
|-----------------------------------|------------------|
| Inception | 01.04.2008 |
| Strategy | BALANCED |
| Currency | CHF |
| Average management fee | 1.00% |
| Issuing commission | 2.25% |
| Average Total Expense Ratio (TER) | 1.09% |
| Customer service | +41 58 472 44 44 |
| Homepage | generali.ch |



Performance to 01.03.2024

| Year to Date (YTD) | 2.6% | 1 year | 4.6% |
|------------------------------|-------|-------------------|------------|
| 3 years | -7.0% | Ø 3 years | -2.4% p.a. |
| 5 years | 0.6% | Ø 5 years | 0.1% p.a. |
| 7 years | 4.2% | Ø 7 years | 0.6% p.a. |
| Since inception (01.04.2008) | 37.9% | Ø since inception | 2.0% p.a. |





Composition

| Name of fund | Unit | CH-Valor | ISIN | Currency | Volume (Mn CHF) |
|--|------|----------|--------------|----------|--------------------|
| GENERALI Bond Fund CHF | 40% | 1875663 | CH0018756632 | CHF | 34.7 |
| DWS Aktien Schweiz | 15% | 3029161 | DE000DWS0D27 | CHF | 108.3 |
| UBS (CH) Bond Fund - CHF Domestic | 10% | 279184 | CH0002791843 | CHF | 2'400.1 |
| DWS Eurozone Bonds Flexible LD | 10% | 328855 | DE0008474032 | EUR | 711.1 |
| Pictet - Japanese Equity Selection P JPY | 5% | 1681507 | LU0176900511 | JPY | 919.2 |
| JPMF - Emerging Markets Equity Fund - A (acc.) USD | 5% | 2051080 | LU0210529656 | USD | 6'044.6 |
| DWS Invest European Equity High Conviction | 5% | 1424282 | LU0145634076 | EUR | 22.6 |
| UBS (CH) Property Fund - Swiss Mixed "Sima" | 5% | 1442087 | CH0014420878 | CHF | 7'457.9 |
| Schroder ISF US Dollar Bond A Acc | 5% | 1034674 | LU0106260564 | USD | 510.9 |

This product flyer and the figures and explanations contained therein are for general information purposes only and do not contain an individual recommendation nor personal investment advice. To establish your specific investment requirements and preferred levels of risk, we advise you to consult your advisor.

The performance is calculated on the basis on a unit-linked insurance financed through a single premium payment. Regular premiums result in other performance figures because of the different timing of the investment. Historic performance data are furthermore no guarantee of future returns. The future performance of investments cannot be deduced from previous market development, i.e. the value of an investment may fall as well as rise. The prices used to calculate performance correspond to the inventory values published by the fund management companies at the beginning of the month, plus or less any commissions.

Generali Insurances of Persons Ltd. is unable to guarantee (explicitly nor implicitly) that the published information and opinions are

accurate, complete and up to date. Only the sales prospectuses for the individual funds and the General Policy Conditions are binding.