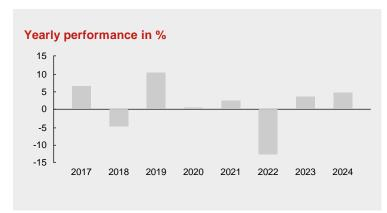


GROWTH FOCUS EUROPE

Investment plans Switzerland, Plan No. 253 Monthly Report, 01.03.2024

Investment Goal

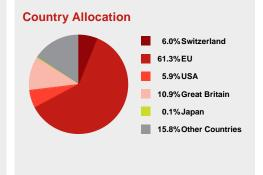
The portfolio's primary regional focus for investment is Europe. It includes not only established bond funds from Credit Suisse and DWS but also, in the shape of the "Fidelity European Dynamic Growth Fund", a stock picker underpinned by fundamental analysis. The fund managers at the "Fidelity European Dynamic Growth Fund" deliberately seek out enterprises that have their head office or a main part of their activity in Europe and whose long-term growth potential is mispriced by the market. The fund generally holds a concentrated portfolio. In selecting equities, the Fidelity Fund has a bias to medium size company shares, and is not subject to any restrictions in respect of weighting by country or sector.





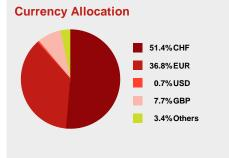
Investment Plan informations

| Plan number | 253 |
|-----------------------------------|------------------|
| Inception | 01.02.2007 |
| Strategy | GROWTH |
| Currency | CHF |
| Average management fee | 1.23% |
| Issuing commission | 2.49% |
| Average Total Expense Ratio (TER) | 1.38% |
| Customer service | +41 58 472 44 44 |
| Homepage | generali.ch |



Performance to 01.03.2024

| Year to Date (YTD) | 4.5% | 1 year | 5.4% |
|------------------------------|-------|-------------------|------------|
| 3 years | -4.0% | Ø 3 years | -1.4% p.a. |
| 5 years | 1.7% | Ø 5 years | 0.3% p.a. |
| 7 years | 6.9% | Ø 7 years | 1.0% p.a. |
| Since inception (01.02.2007) | 0.6% | Ø since inception | 0.0% p.a. |





Composition

| Name of fund | Unit | CH-Valor | ISIN | Currency | Volume (Mn CHF) |
|--|------|----------|--------------|----------|--------------------|
| GENERALI Europe Balanced Fund CHF | 40% | 51637461 | CH0516374615 | CHF | 19.2 |
| Fidelity Funds - European Dynamic Growth Fund A acc | 25% | 2728450 | LU0261959422 | EUR | 2'817.9 |
| CS (Lux) Swiss Franc Bond Fund B | 20% | 348879 | LU0049527079 | CHF | 258.1 |
| DWS Eurozone Bonds Flexible LD | 15% | 328855 | DE0008474032 | EUR | 711.1 |

This product flyer and the figures and explanations contained therein are for general information purposes only and do not contain an individual recommendation nor personal investment advice. To establish your specific investment requirements and preferred levels of risk, we advise you to consult your advisor.

The performance is calculated on the basis on a unit-linked insurance financed through a single premium payment. Regular premiums result in other performance figures because of the different timing of the investment. Historic performance data are furthermore no guarantee of future returns. The future performance of investments cannot be deduced from previous market development, i.e. the value of an investment may fall as well as rise. The prices used to calculate performance correspond to the inventory values published by the fund management companies at the beginning of the month, plus or less any commissions.

Generali Insurances of Persons Ltd. is unable to guarantee (explicitly nor implicitly) that the published information and opinions are

accurate, complete and up to date. Only the sales prospectuses for the individual funds and the General Policy Conditions are binding.